KSC2 Series

Sealed Tactile Switch for SMT 6.2 x 6.2 mm, with 3.5mm Height Soft Actuator







Specifications

Function	Momentary action
Contact Arrangement	1 make contact = SPST, N.O.
Terminals	J bend & Gullwing type for SMT
Sealing	IP67

Note: Specifications listed above are for switches with standard options. For information on specific and custom switches, consult Customer Service Center.

Electrical Characteristics

≥ 250	Vrms			
$\leq 100 m\Omega$				
≥ 10M Ω				
≤ 1 ms				
Silver	Gold			
1 VA	0.2 VA			
32 VDC	32 VDC			
20 mV	20 mV			
50 mA	10 mA			
1 mA ¹	0.1 mA			
	≥ 10 ≤ 1 Silver 1 VA 32 VDC 20 mV 50 mA			

1. Ultra low current with 10 μA - 1 VDC version is available upon request

Environmental Characteristics

	Silver	Gold
Operating Temperature	-40°C to 85°C	-40°C to 125°C
Storage Temperature	-55°C to 85°C	-55°C to 125°C

Description

The KSC2 series of sealed tactile switches for SMT are IP67 rated, 3.5mm high momentary action tactile switches, featuring a soft actuator. The switches can withstand a variety of operating forces and are available in a range of electrical lifespans, depending on model. The KSC2 series are designed to give users a positive adaptable tactile feeling, perfect for consumer-facing applications.

Features & Benefits

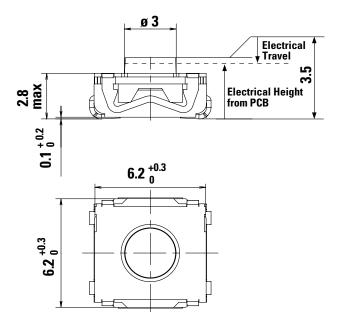
- Electrical Height for easier integration due to more precise tolerances
- Soft actuator 3.5mm high

- Compatible with lead free reflow soldering process of SMT devices
- Low halogen, RoHS and **REACH** compliant

Applications

- Industrial electronics
- Consumer products
- Transportation
- Medical

Dimensions (mm)



KSC2 Series

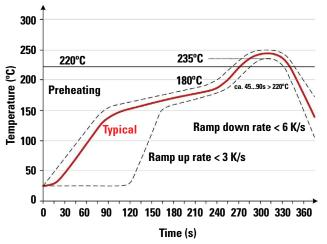
Sealed Tactile Switch for SMT 6.2 x 6.2 mm, with 3.5mm Height Soft Actuator



Mechanical Characteristics

		G Terminations	JTermi	nations	
Part #	Operating Force Fa (Newtons)	Operating Life (operations)	Electrical Travel (mm)	Electrical Travel for information only (mm)	Electrical Height from PCB (mm)
KSC201	1.6 ± 0.6	5,000,000	0.3 ± 0.2	0.3	3.35 ± 0.2
KSC221	2 ± 0.5	500,000	0.35+0.25/-0.15	0.25	3.25 ± 0.2
KSC222	2 ± 0.5	1,000,000	0.35+0.25/-0.15	0.35	3.25 ± 0.2
KSC241	3.5 ± 0.9	300,000	0.5 ± 0.2	0.5	3 ± 0.2
KSC241 SP DELTA	3.55 ± 0.9	300,000	0.5 ± 0.2	0.4	3.1 ± 0.2
KSC251	5.55 ± 1.45	300,000	0.5 ± 0.2	0.5	2.95 ± 0.15
KSC251 SP DELTA	6.2 ± 1.55	100,000	0.6 ± 0.2	0.55	2.95 ± 0.15

Soldering Profile According to IEC 61760-1

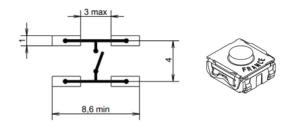


Note: Up to 2 reflow cycles in accordance with the above temperature profile

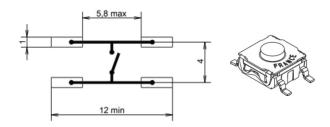
Soldering process: Depending on the application, this component is suited to the following methods:

- Terminals being silver or gold plated over a nickel barrier, the use of slightly activated flux is suitable.
- Cleaning according to typical washing processes.
- Lead free soldering process in accordance with IEC 61760-1.

J Terminations (mm)



G Terminations (mm)



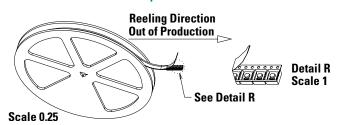


KSC2 Series

Sealed Tactile Switch for SMT 6.2 x 6.2 mm, with 3.5mm Height Soft Actuator



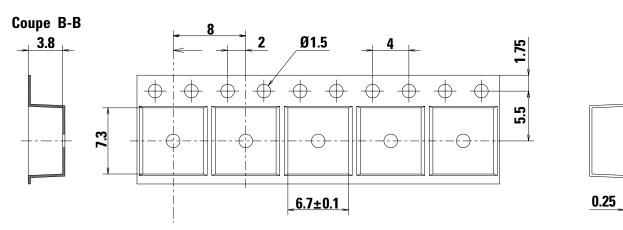
Tape & Reel



Packaging Details

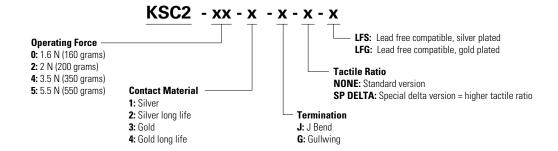
Туре	Tape & reel
Number of Parts in Packaging	2,000
Other Information	Tape and reel per EIA 481
Transport Conditions	According to specification NF H00-060

Packaging (mm)



Ordering Number

Our easy build-a-switch concept allows you to mix and match options to create the switch you need. To order, select desired option from each category. However, please note that not all combinations of these options are feasible. For any part number different from those listed below, please consult your local representative.



Liability Limitation

This datasheet does not provide enough information for applications that require a certain level of quality or safety such as automotive, medical systems, or safety equipement. Please contact customer service for the contractual specification package.

Disclaimer Notice - Information furnished is believed to be accurate and reliable. However, users should independently evaluate the suitability of and test each product selected for their own applications. Littleffuse products are not designed for, and may not be used in, all applications. Read complete Disclaimer Notice at http://www.littleffuse.com/disclaimer-electronics.

