

# **Optical Encoders**

# SERIES 62S Compact 1/2" Package

#### **FEATURES**

- Compact Size
- Requires Minimal Behind Panel Space
- 1 Million Rotational Cycles for Low and Medium Torque, 1/2 Million for High
- 3 Million Rotations for Non-Detent Styles
- Optional Integral Pushbutton
- Choices of Cable Length and Terminations

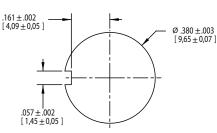
### **APPLICATIONS**

- Global Positioning/Driver Information Systems
- Medical Equipment

### RECOMMENDED PANEL CUTOUT

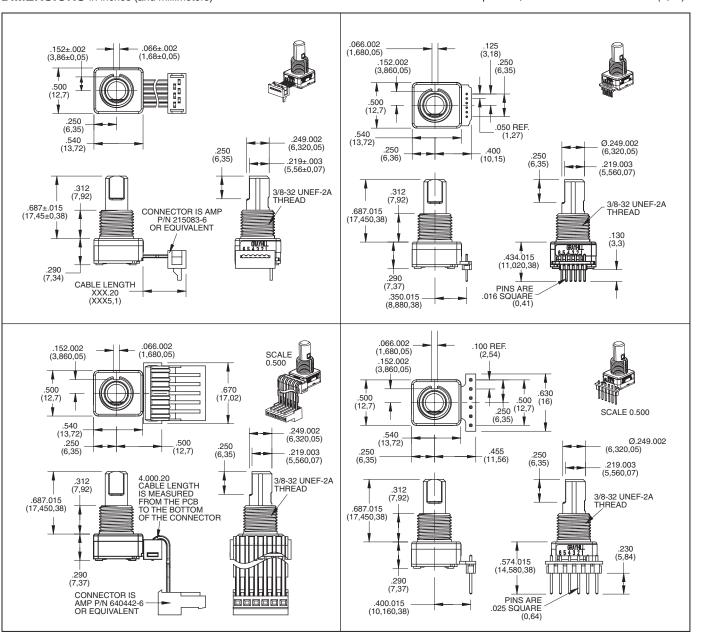






### **DIMENSIONS** in inches (and millimeters)

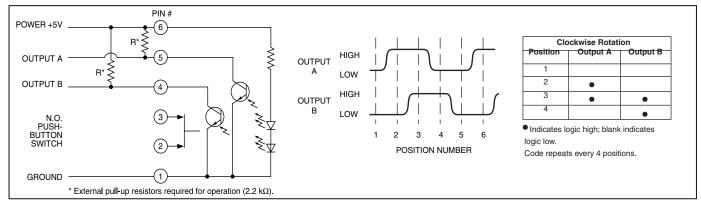
Unless otherwise specified, standard tolerance is ±.010 (0,25)



# Optical Encoders



### CIRCUITRY, TRUTH TABLE, AND WAVEFORM Standard Quadrature 2-Bit Code



#### **SPECIFICATIONS**

#### **Environmental Specifications**

Operating Temp. Range: -40°C to 85°C Storage Temp. Range: -55°C to 100°C Humidity: 96 Hours at 90-95% humidity at

40°C

Mechanical Vibration: Harmonic motion with amplitude of 15G's, within a varied frequency of 10 to 2000 Hz

Mechanical Shock: Test 1: 100G for 6 mS, half sine wave with a velocity change of 12.3 ft/s; Test 2: 100G for 6 mS, sawtooth wave with a velocity change of 9.7 ft/s

#### **Rotary Electrical and Mechanical Specifications**

Operating Voltage: 5.00 ±0.25 Vdc Supply Current: 25mA max at 5.25Vdc Output: Open collector phototransistor, external pull up resistors are required Output Code: 2-Bit quadrature, channel A leads channel B by 90° electrically during clockwise rotation of the shaft

## **Logic Output Characteristics:**

Logic High shall be no less than 3.8 Vdc Logic Low shall be no greater than 0.8Vdc Minimum Sink Current: 2.0 mA

Power Consumption: 132mW maximum (includes power in 2 pull-up resistors)

Mechanical Life:

Non-Detent 3 Million Cycles Low & Medium 1 Million Cycles High 1/2 Million Cycles 1 cycle is a rotation through all positions and a full return

AVERAGE ROTATIONAL TORQUE SPECIFICATIONS			
	LOW	MEDIUM	HIGH
	±0.50 IN-OZ	±1.40 IN-OZ	±1.60 IN-OZ
8 POSITION	1.10	1.85	2.75
12 POSITION	1.00	1.70	2.95
16 POSITION	1.40	2.35	3.40
20 POSITION	1.35	2.05	2.80
24 POSITION	1.25	1.95	2.95
32 POSITION	0.95	1.40	2.15

Torque shall be within 50% of initial value

throughout life

Mounting Torque: 15 in-lbs maximum Shaft Push-Out Force: 45 lbs minimum Shaft Pull-Out Force: 45 lbs minimum Terminal Strength: 15 lbs minimum terminal pull-out force for cable or header termination Solderability: 95% free of pin holes and voids

#### **Pushbutton Electrical & Mechanical Specifications**

Rating: 10 mA at 5 Vdc Contact Resistance: <10Ω Life: 3 million actuations minimum Contact Bounce: <4 ms Make, <10 ms

Break

Actuation Force: 9-950±150 grams, 5-510±150 grams, 4-400±100 grams, 3-300±90 grams,

2-200±75 grams

Shaft Travel: .025±.010 inch

#### Materials and Finishes

Bushing: Zamak 2

Shaft: Aluminum or Zamak 2 Retaining Ring: Stainless steel Pushbutton Actuator: Zytel 70G33L

Detent Spring: Music wire Detent Ball: Stainless steel Code Housing: Polyamide polymer, nylon 6/10

alloy UL94HB

Code Rotor: Delrin 100

Printed Circuit Boards: NEMA grade FR-4, double clad with copper, plated with gold over

Infrared Emitting Diode Chips: Gallium

aluminum arsenide

Silicon Phototransistor Chips: Gold and Aluminum Alloys

Resistor: Metal oxide on ceramic substrate Solder Pins: Brass, plated with tin Pushbutton Dome: Stainless steel

Backplate: Stainless steel

Cable: Copper stranded with topcoat in PVC

insulation (Cable version only)

Connector (.050 Center): PA4.6 with tin over

nickel plated phosphor bronze

Connector (.100 Center): Nylon UL94V-2, tin

plated copper alloy

Label: TT406 Thermal transfer cast film Solder: Sn/Ag/Cu, Lead-Free, No Clean Lubricating Grease: NYE nyogel 774L Hex Nut: Nickel, plated with brass

Lockwasher: Zinc Plated Spring Steel with

Clear Trivalent Chromate Finish

Header: Hi-Temp glass filled thermoplastic UL94V-0, phoshor bronze (pin versions only) Strain Relief: Glass filled thermoplastic (.100

center cable versions only)

#### **OPTIONS**

Contact Grayhill for custom terminations, shaft and bushing configurations, rotational torque pushbutton force, and code output.

# ORDERING INFORMATION

