

Industrial All-plastic Rectangular Connector

KN02 Series

r CONNECTOR MB-0337-1 December 2018

RoHS Compliant



The growing trend of automated production facilities is accelerating the implementation of robots and automated machines. Along with these growing trends, there are a lot of demands for connectors that are not only compact and lightweight, but capable of reducing the number of cables by combining multiple interfaces required to operate these equipment. To cater to these market requirements, JAE has developed the KN02 Series, an all-plastic hybrid-type rectangular connector.

The KN02 Series' all-plastic shell allows the connector to be lightweight while providing an enhanced shielding performance with metal plating on the outer plastic shell.

In addition, the outer shell adopts a one-touch locking mechanism that allows for superior unmating function while it remains reliable for use in shock and vibration environments. The KN02 Series is an interface connector that can be used not only for diversely functional industrial equipment but also for a wide range of general factory automation related equipment.

Applicable Market

Robotics, automation machine and other machine tools and various other industrial devices

Features

- All-plastic outer shell, light-weight and low-cost connector
- EMI shielding with resin plating applied to outer shell and internal shielding components
- Easy-to-operate, secure one-touch push locking structure
- Arrangement of insulator blocks and insertion orientation allows for desired pin count and contact arrangement
- Optional insulator with EMI shielding allows for a combination of power and signal lines within a single connector
- Plug available in straight and right-angle types
- Eight different cable orientations for angle plug

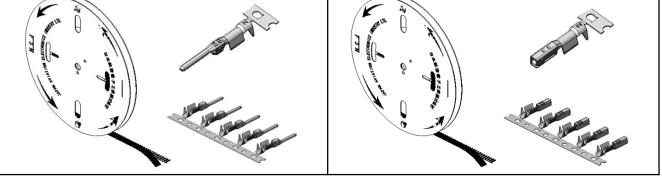
General Specifications

Ins	sulator	Туј	pe I	Тур	e II	
Arrangement						
	Part Number		16PKS / 516SKS	KN02S1 KN02S ²		
	Number of Contacts	16 position		1 16 position		
Internal Insulator	Rated Voltage	124VDC		1 24VDC		
	Rated Current	1 4A		1 2A		
	Withstanding Voltage	1500VAC		1 500VAC		
	Part Number		12PGF / 12SGF	KN02S30PMF / KN02S30SMF		
	Number of Contacts	28 position	34 position	224 position	36 position	
Main Insulator	Rated Voltage	250VAC (II/3)	324VDC	250VAC (II/2)	324VDC	
	Rated Current	213A	34A	22A	32A	
	Withstanding Voltage	21500VAC	3 500VAC	2 1500VAC	3500VAC	
	Insulation Resistance (Applied Voltage)				00MΩ min. 3100VDC,2500VDC)	
Du	Durability		30 cycles			
	tention Force	100 N min.				
-	Temperature ange	-10°C to + 85°C				
Standard	Certification	TÜV (EN60521), cUL (UL1977)				

Parts Configuration

Contact

Pin Contact (Power)		Socket Contact (Power)	
HB01P25H2P1	SJ116700	HB01S25H2P1	SJ116702
HB01P25H3P1	SJ116699	HB01S25H3P1	SJ116701
TT	Aller Aller		A CONTRACTOR
Pin Contact (Signal)		Socket Contact (Signal)	
HB01P06K4P2	SJ116696	HB01S06K4P2	SJ116698
HB01P06K4P1	SJ116695	HB01S06K4P1	SJ116697
HB01P06K5P1	SJ118793	HB01S06K5P1	SJ118794
the second secon		A seal of the seal	A.



Pin Contact (Signal)		Socket Contact (Signal)	
HB03P12K5A1	SJ117820	HB03S12K5A1	SJ117822
HB03P12K6A1	SJ117819	HB03S12K6A1	SJ117821
A Construction of the second s	AND THE MARK	TT TT TT TT TT TT TT TT TT TT	And the second s

JAE PMK Div. Proprietary. Copyright © 2018, Japan Aviation Electronics Industry, Ltd.

Parts Configuration

<u>Insulator</u>

Pin Insulator 12 Position	ו (8 Pos./ 4 Pos.)	Socket Insulator 12 Position (8 Pos./ 4 Pos.)		
KN02S12PGF	SJ118725	KN02S12SGF	SJ118726	

Pin Insulator 30 Position (24 Pos./ 6 Pos.)		Socket Insulator 30 Position (24 Pos./ 6 Pos.)	
KN02S30PMF SJ118729		KN02S30SMF	SJ118730

Pin Insulator 16 Position (with shield)		Socket Insulator 16 Position (with shield)	
KN02S16PKS	N02S16PKS SJ118727		SJ118728
6666666 6666666			

Pin Insulator 16 Position (with shield)		Socket Insulator 16 Position (with shield)	
KN02S16PMS SJ118731		KN02S16SMS SJ118732	

Parts Configuration

Outer Shell

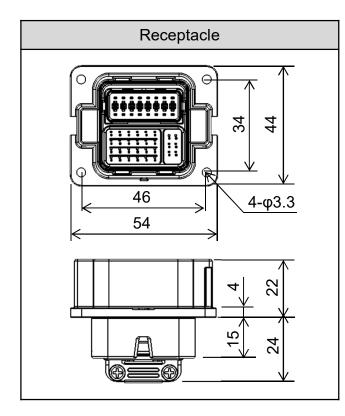
Shell-A		Shell-B	
KN02AS-SHL-A	SJ118719	KN02AS-SHL-B	SJ118721

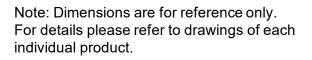
Hood-A		Hood-B	
KN02S-HOOD-A	SJ118720	KN02S-HOOD-B SJ118722	

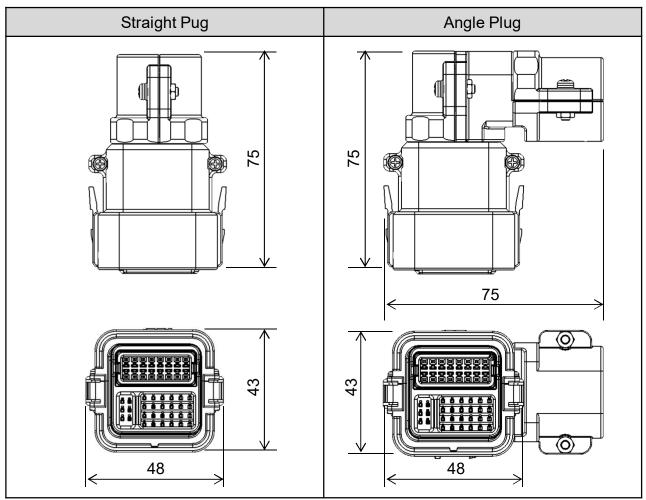
Gland Nut		Endbell		
KN02S-GNT-19	SJ118723	KN02S-EBL-19 SJ118724		

Dimensions

```
Unit: mm
```







Part Number and Drawing Number

Insulator

Туре	Part Number	Drawing Number	Number of Contacts	Contact Type	Remarks
Pin	KN02S12PGF	SJ118725	12 Position (8 Pos./ 4 Pos.)	Power / Signal	
	KN02S30PMF	SJ118729	30 Position (24 Pos./ 6 Pos.)	Power / Signal	
	KN02S16PKS	SJ118727	16 Position	Signal	With shield
	KN02S16PMS	SJ118731	16 Position	Signal	With shield
Socket	KN02S12SGF	SJ118726	12 Position (8 Pos./ 4 Pos.)	Power / Signal	
	KN02S30SMF	SJ118730	30 Position (24 Pos./ 6 Pos.)	Power / Signal	
	KN02S16SKS	SJ118728	16 Position	Signal	With shield
	KN02S16SMS	SJ118732	16 Position	Signal	With shield

Contact

Туре	Part Number	Drawing Number	Contact Size / Type		Supply
Pin	HB01P25H2P1	SJ116700	#14	Power	Reel (2500 pcs.)
	HB01P25H3P1	SJ116699	#17	Power	Reel (2500 pcs.)
	HB01P06K4P2	SJ116696	#19	Signal	Reel (6000 pcs.)
	HB01P06K4P1	SJ116695	#22	Signal	Reel (6000 pcs.)
	HB01P06K5P1	SJ118793	#26	Signal	Reel (6000 pcs.)
	HB03P12K5A1	SJ117820	#24	Signal	Reel (12000 pcs.)
	HB03P12K6A1	SJ117819	#28	Signal	Reel (12000 pcs.)
Socket	HB01S25H2P1	SJ116702	#14	Power	Reel (2500 pcs.)
	HB01S25H3P1	SJ116701	#17	Power	Reel (2500 pcs.)
	HB01S06K4P2	SJ116698	#19	Signal	Reel (6000 pcs.)
	HB01S06K4P1	SJ116697	#22	Signal	Reel (6000 pcs.)
	HB01S06K5P1	SJ118794	#26	Signal	Reel (6000 pcs.)
	HB03S12K5A1	SJ117822	#24	Signal	Reel (12000 pcs.)
	HB03S12K6A1	SJ117821	#28	Signal	Reel (12000 pcs.)

Outer Shell

Туре	Part Number	Drawing Number	Remarks
Shell	KN02AS-SHL-A	SJ118719	A: Mating Key Type
	KN02AS-SHL-B	SJ118721	B:Mating Key Type
Hood	KN02S-HOOD-A	SJ118720	A: Mating Key Type
	KN02S-HOOD-B	SJ118722	B:Mating Key Type
Gland Nut	KN02S-GNT-19	SJ118723	
Endbell	KN02S-EBL-19	SJ118724	

JAE PMK Div. Proprietary. Copyright © 2018, Japan Aviation Electronics Industry, Ltd.

Crimping Tool

Semi-Automatic Crimping Tool (Applicator)

Contact	Applicable wire size	Applicable wire outer diameter	Applicable Tool	Tool Handling Instructions
HB01*25H2P1	AWG#14 ~ #16	φ2.1 ~ φ2.8	3502-HB01M-2	T703540
HB01*25H3P1	AWG#17 ~ #19	φ1.6 ~ φ2.3		
HB01*06K4P2	AWG#19~#21	φ1.2 ~ φ1.8	3502-HB01S-2	T703542
HB01*06K4P1	AWG#22 ~ #24	φ0.9 ~ φ1.5		
HB03*12K5A1	AWG#24 ~ #26	φ0.9 ~ φ1.5	3502-HB03-2	T703556
HB03*12K6A1	AWG#26 ~ #30	φ0.6 ~ φ1.2		

Note) The "*" in the Part Number will stand for P: Pin, S: Socket

Hand Crimping Tool

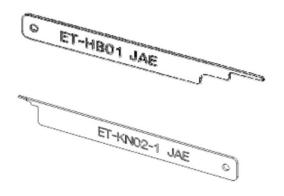
Contact	Applicable wire size	Applicable wire outer diameter	Applicable Tool	Tool Handling Instructions
HB01*25H2P1	AWG#14 ~ #16	φ2.1 ~ φ2.8	CT170-23B-HB01M	T700423
HB01*25H3P1	AWG#17 ~ #19	φ1.6 ~ φ2.3		
HB01*06K4P2	AWG#19~#21	φ1.2 ~ φ1.8	CT150-19C-HB01S	T700429
HB01*06K4P1	AWG#22 ~ #24	φ0.9 ~ φ1.5		
HB03P12K5A1	AWG#24 ~ #26	φ0.9 ~ φ1.5	CT150-19B-HB03J	T700424
HB03P12K6A1	AWG#26 ~ #30	φ0.6 ~ φ1.2		
HB03S12K5A1	AWG#24 ~ #26	φ0.9 ~ φ1.5	CT150-19-HB03J	T700424
HB03S12K6A1	AWG#26~#30	φ0.6 ~ φ1.2		

Note) The "*" in the Part Number will stand for P: Pin, S: Socket

Extraction Tool

Contact Extraction Tool

Contact	Extraction Tool	
HB01*25H2P1	ET-HB01	
HB01*25H3P1		
HB01*06K4P2		
HB01*06K4P1		
HB03*12K5A1	ET-KN02-1	
HB03*12K6A1		



Note) The "*" in the Part Number will stand for P: Pin, S: Socket

Technical Documents

Specifications: JACS-50125

Handling Instructions: JAHL-50125

Notice:

1. The values specified in this brochure are only for reference. The products and their specifications are subject to change without notice. Contact our sales staff for further information before considering or ordering any of our products. For purchase, a product specification must be agreed upon.

2. Users are requested to provide protection circuits and redundancy circuits to ensure safety of the equipment, and sufficiently review the suitability of JAE's products to the equipment.

3. The products presented in this brochure are designed for the uses recommended below.

We strongly suggest you contact our sales staff when considering use of any of the products in any other way than the recommended applications or for a specific use that requires an extremely high reliability.

(1) Applications that require consultation:(i) Please contact us if you are considering use involving a quality assurance program that you specify or that is peculiar to the industry, such as:

Automotive electrical components, train control, telecommunications devices (mainline), traffic light control, electric power, combustion control, fire prevention or security systems, disaster prevention equipment, etc.

(ii) We may separately give you our support with a quality assurance program that you specify, when you think of a use such as :

Aviation or space equipment, submarine repeaters, nuclear power control systems, medical equipment for life support, etc.

(2) Recommended applications include:

Computers, office appliances, telecommunications devices (terminals, mobile units), measuring equipment, audiovisual equipment, home electric appliances, factory automation equipment, etc.

Japan Aviation Electronics Industry, Limited

Product Marketing Division Aobadai Building, 3-1-19, Aobadai, Meguro-ku, Tokyo 153-8539 Phone: +81-3-3780-2882 FAX: +81-3-3780-2946

* The specifications in this brochure are subject to change without notice. Please contact JAE for information.